Welcome

Listen and say. 🎧 🛑









(say)

















Hello

Lesson 1

🚺 Listen and find. Listen and say. 🎧 🛑



😢 Listen and find. Listen and say. 🎧 💻

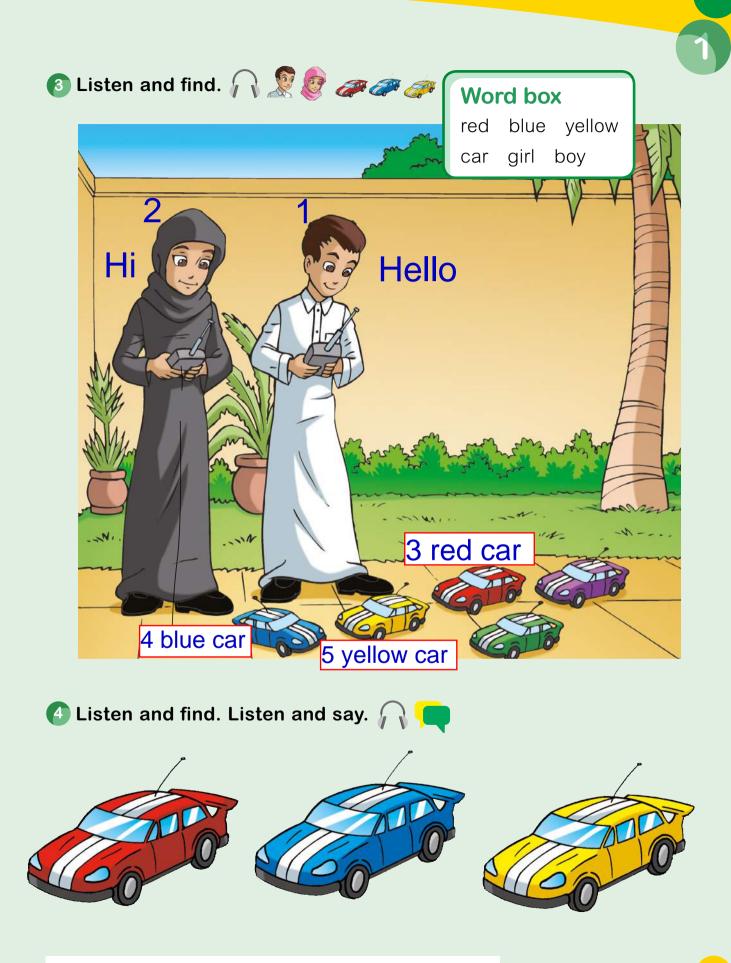





2- yellow



3- blue







2 Writing; speaking: practise left to right pencil movements

3 Listening; speaking: introduce letter names and sounds a, b, c, d, e, f

4 Listening; speaking: revise vocabulary

2 My family Lesson 1 Listen and find. Listen and say.



Listen! Thank you!

You will hear your teacher say this in your English lessons. Do you know what it means? You could say it too!


father
 mother
 brother
 sister
 family



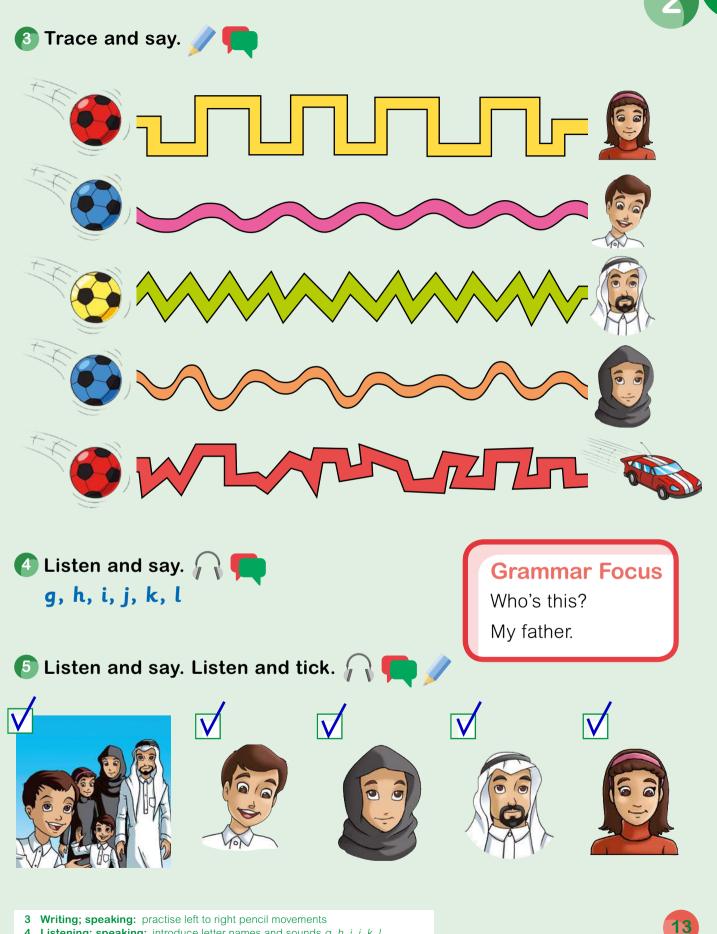


3 Listening: recognise family and other vocabulary4 Listening: revise colours and numbers

rs



Listening; speaking: practise family words, numbers and colours
 Writing: write numbers 1, 2, 3



3 Writing; speaking: practise left to right pencil movements

4 Listening; speaking: introduce letter names and sounds g, h, i, j, k, l

5 Listening; speaking: revise family vocabulary

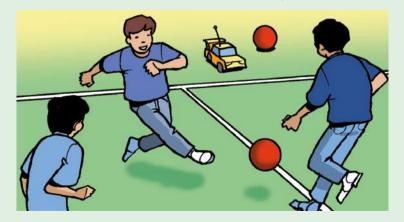
Revision 1

Listen and number.





2 Look, complete and say.




1			car
2	balls		
3		T-shirts	



3 Look, listen and say Yes or No. Circle Yes or No.





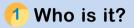


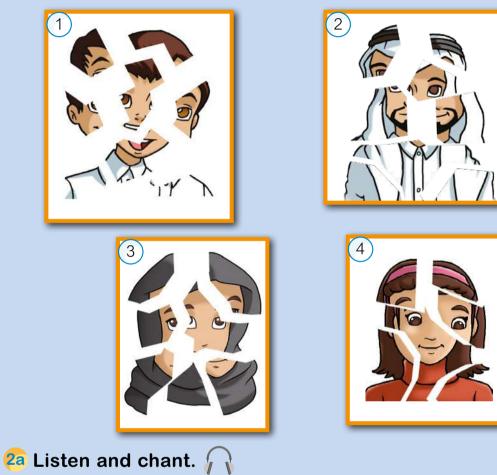
互 Draw a picture. 🥖



🜀 Listen, repeat and say. 🎧 📒

- 3 Listening; speaking: revise vocabulary
- 4 **Speaking:** students talk about themselves
- 5 Speaking: students talk about themselves
- 6 Literacy: revise letter names and sounds *a* to *f*



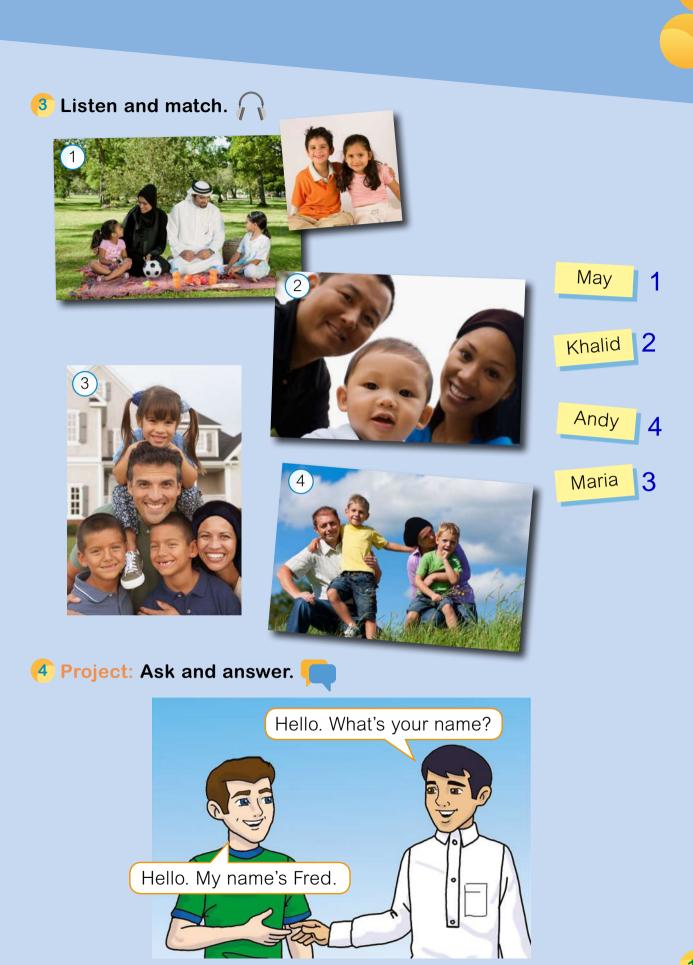


SAUDI STARS 1



🕫 Say your own chant. 🎧






3 My room

Lesson 1

🚺 Listen and find. Listen and say. 🎧 🛑

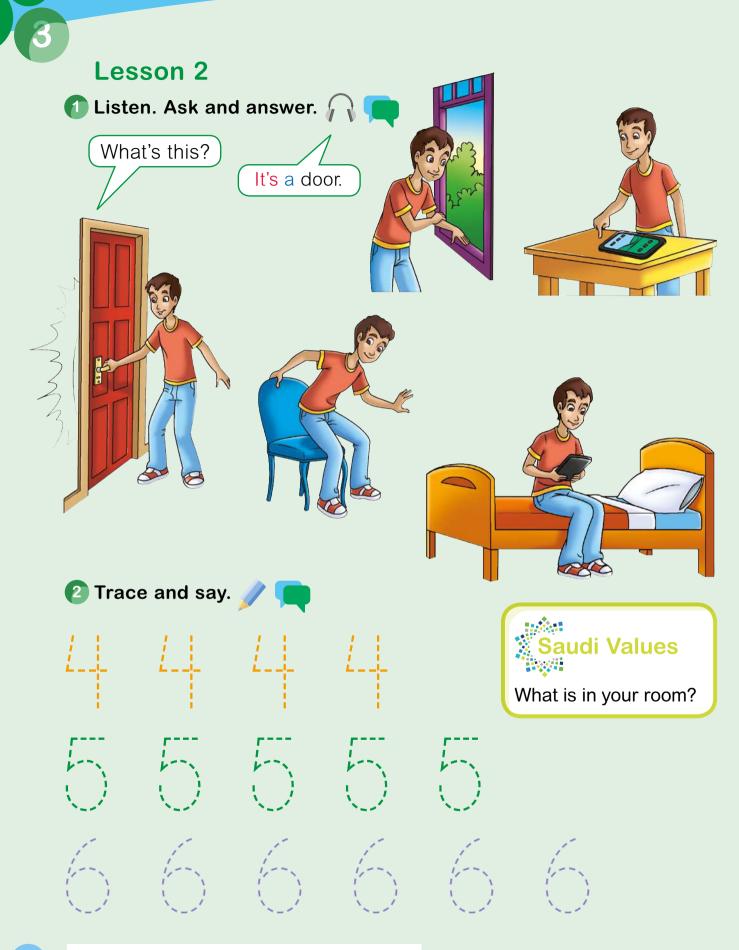


3 Listen and find. Listen and count.




4 Listening; speaking: ask and answer questions with What's this?

5 Listening; speaking: revise numbers 1 to 6



Listening; speaking: practise household vocabulary
 Writing: write numbers 4, 5, 6




4 My classroom

Lesson 1

🚺 Listen and find. Listen and say. 🎧 🧲





😢 Listen and find. Listen and say. 🎧 💻




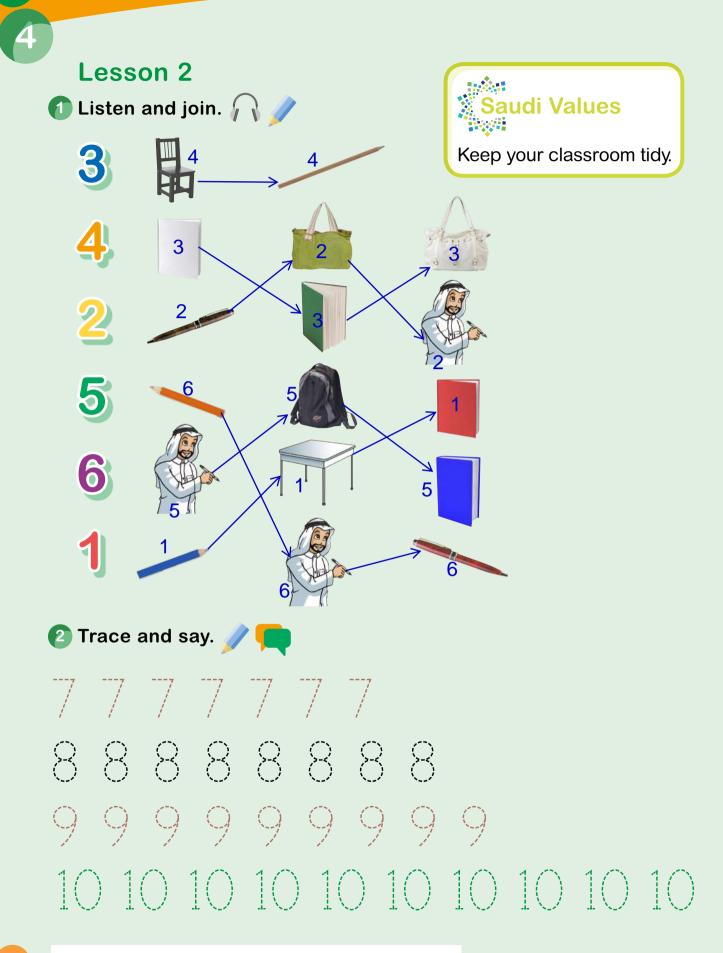


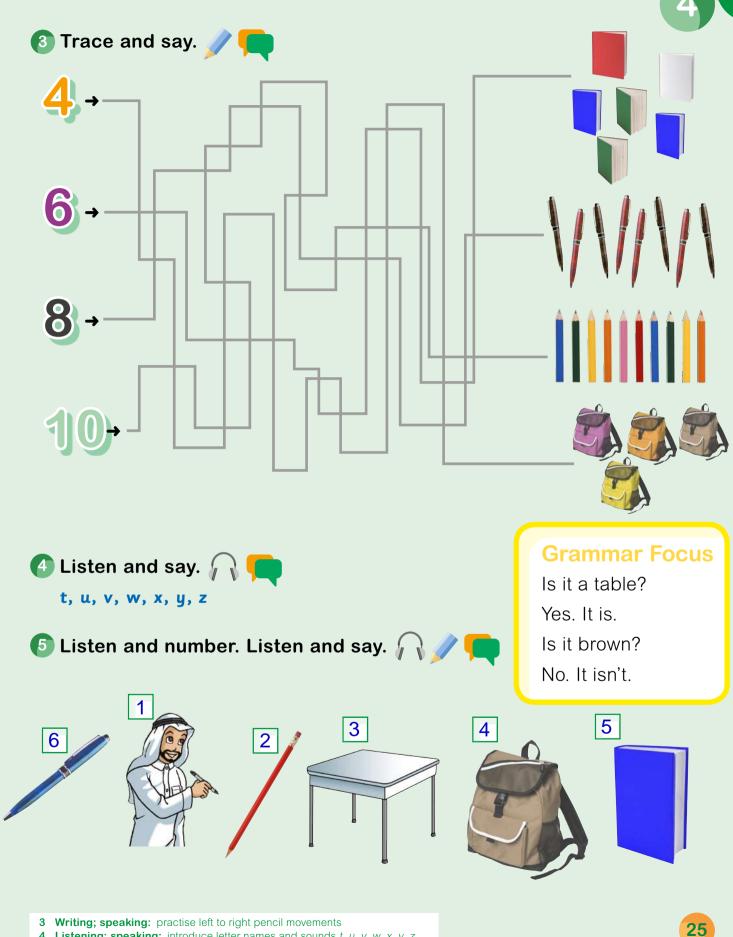




3 Listen and find. Listen and count. $\bigcap \bigcap \left[\int e_{e} \right] = 0$








⁴ Listening; speaking: introduce letter names and sounds *t*, *u*, *v*, *w*, *x*, *y*, *z*

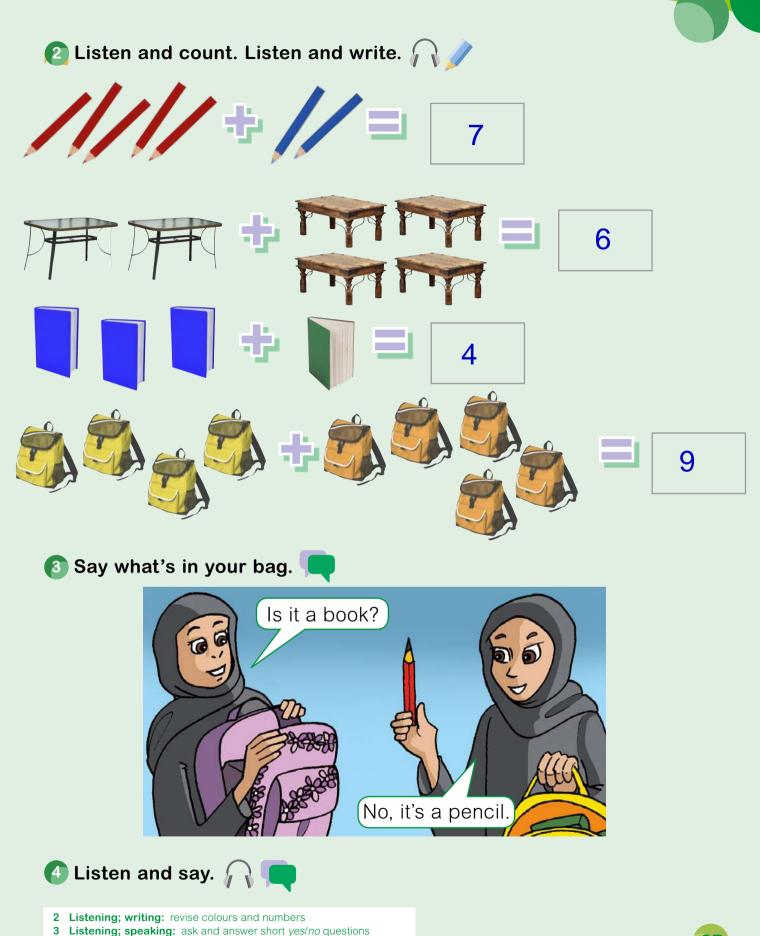
5 Listening; speaking: revise classroom vocabulary

Revision 2


🚺 Listen and find. Listen and say. 🎧 🧲



Answers red pen yellow bag blue car orange pencil green car window brown door lack table purple chair

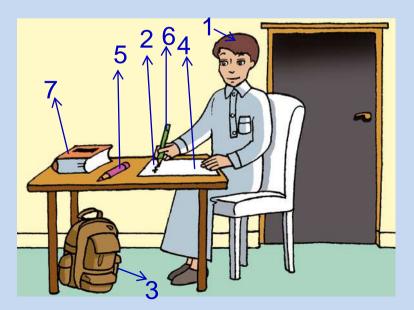


4 Listening; speaking: revise letters names and sounds



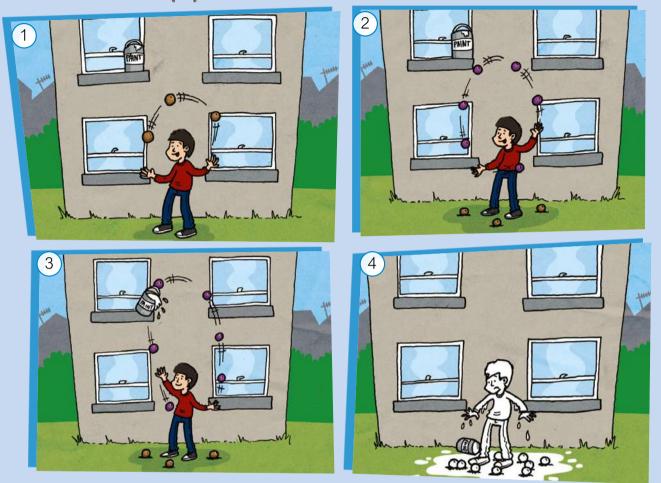
🙋 Listen and find. Listen and say. 🎧 🦲 🦪 Listen and say. 🎧 📒

1-red 2- black 3- brown 4- white 5- purple 6- green 7-




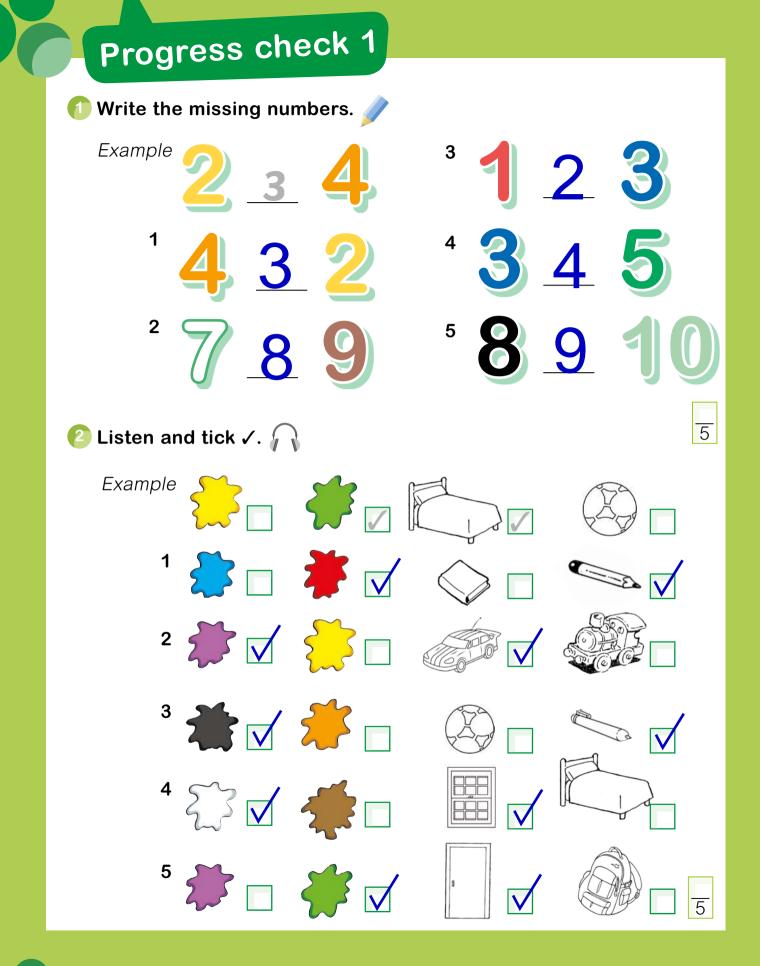


4 Listen and look. \bigcap



🌀 Project: Tell your partner about your room. 🛑

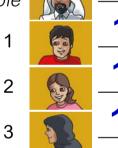





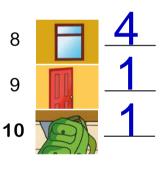


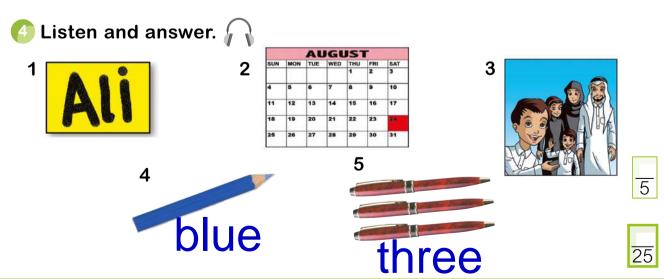












Animals

Lesson 1

(1)

🚺 Listen and find. Listen and say. 🎧 📒



Vowels can have a short sound or a long sound:

Short sounds

cat red big orange Mum

Long sounds

car green I door purple






3




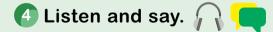
🙋 Listen, read and say. 🎧 📒





3 Listen and find. Listen and count. 🎧 😸 🔅 湊 🦧 💮 拳 🔍 😇

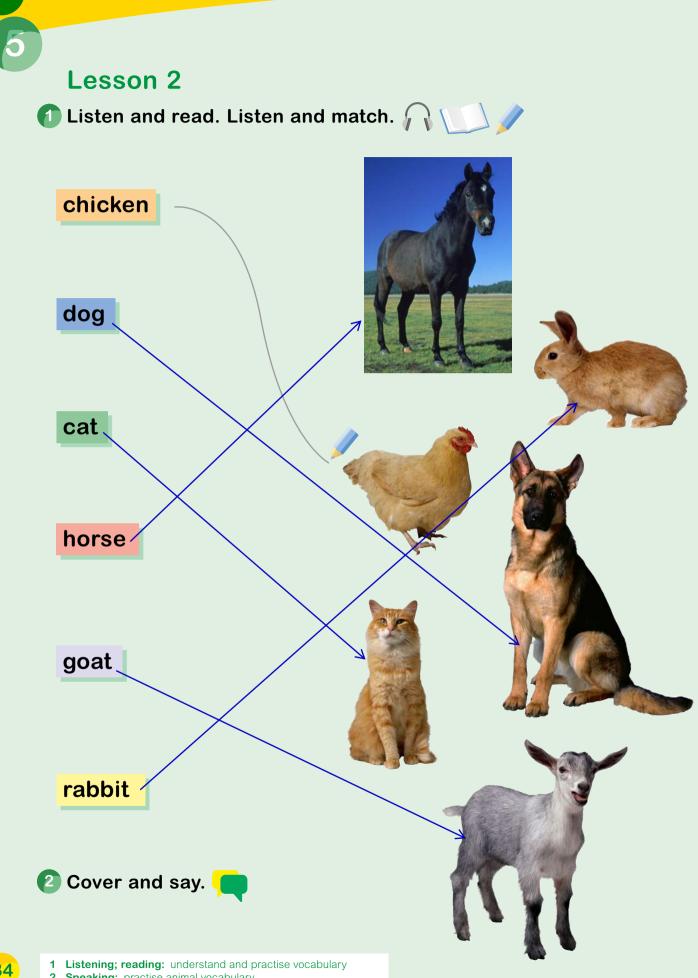


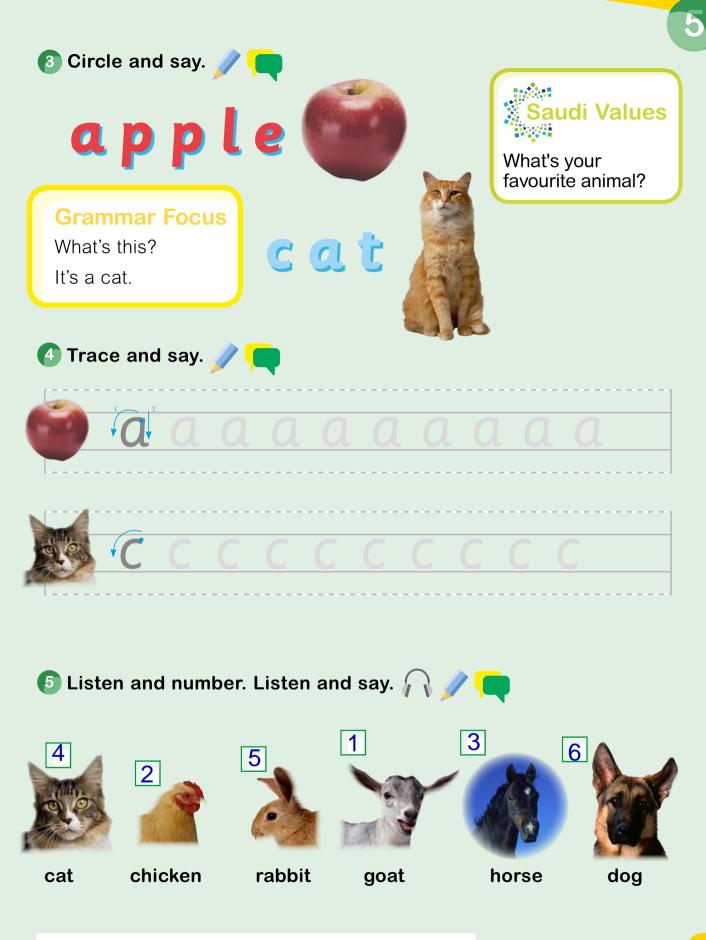


Word box

goat cat chicken rabbit horse dog

3 Listening: recognise animal vocabulary4 Listening; speaking: ask and answer questions with *What's this*?






3 Reading; speaking: recognise letters a, c and say /œ/ and /k/


4 Writing; speaking: recognise and write letters a, c and say /œ/ and /k/

5 Listening; reading; speaking: practise animal vocabulary



🗿 Listen and find. Listen and count. 🎧






🕘 Listen and find. Listen and answer. 🎧 🖣



Word box giraffe fis

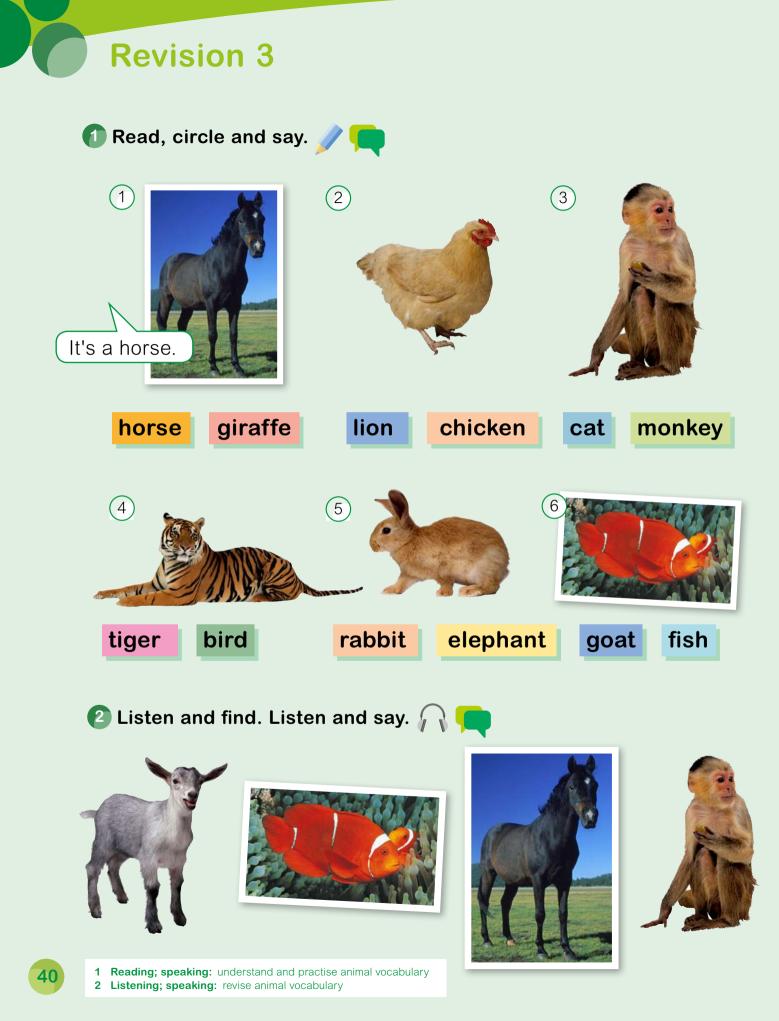
giraffe fish elephant rabbit tiger lion

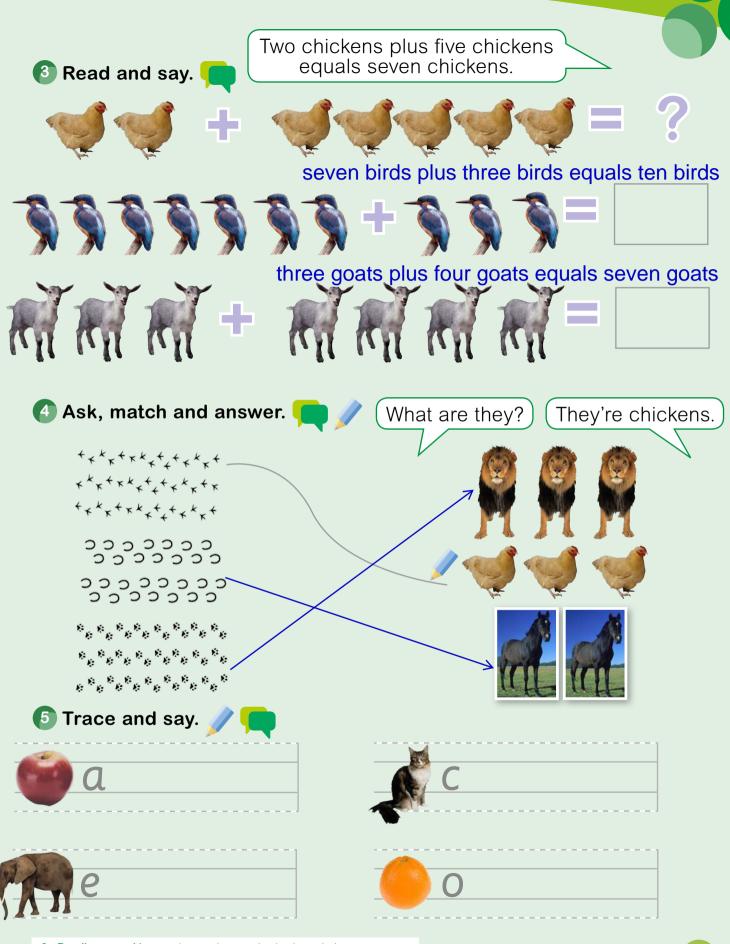




4 Writing; speaking: recognise and write letters e, o and say /e/ and /o/

5 Listening; reading; speaking: practise animal vocabulary






- 3 Reading; speaking: revise numbers and animal vocabulary
- **4 Speaking:** Ask and answer questions with *What are they*?
- **5** Literacy: reading and writing letters *a*, *c*, *e*, and *o*

How many animals can you find in 1 minute?

SAUDI STARS 8



2 Listen and chant. We love the zoo!



🚳 Listen, match and say. 🎧 🧪 🥅










Project: Draw your favourite animal. Can you write the name? Show the class.



My toys


Lesson 1

🚺 Listen and find. Listen and say. 🎧 🚺





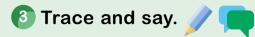




🕘 Listen and find. Listen and answer. 🎧



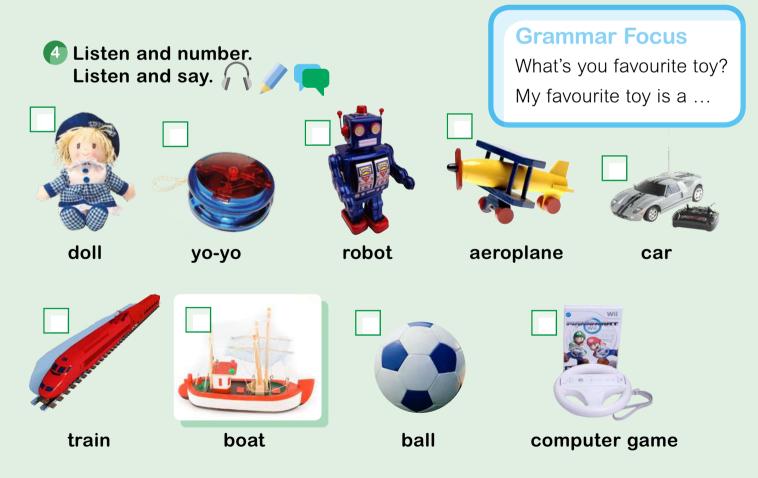
2 Reading; speaking: recognise letters *d*, *g*, *q* and say /d/, /g/ and /kw/












3 Writing; speaking: recognise and write letters *d*, *g*, *q* and say /d/, /g/ and /kw/
4 Listening; reading; speaking: practise toy and transport vocabulary





Lion

Tiger

48

3 Listen and find. Listen and say.



🕘 Listen and do. 🎧



3 Listening; speaking: recognise clothes vocabulary 4 Listening: respond to instruction Put on your ...

Word box

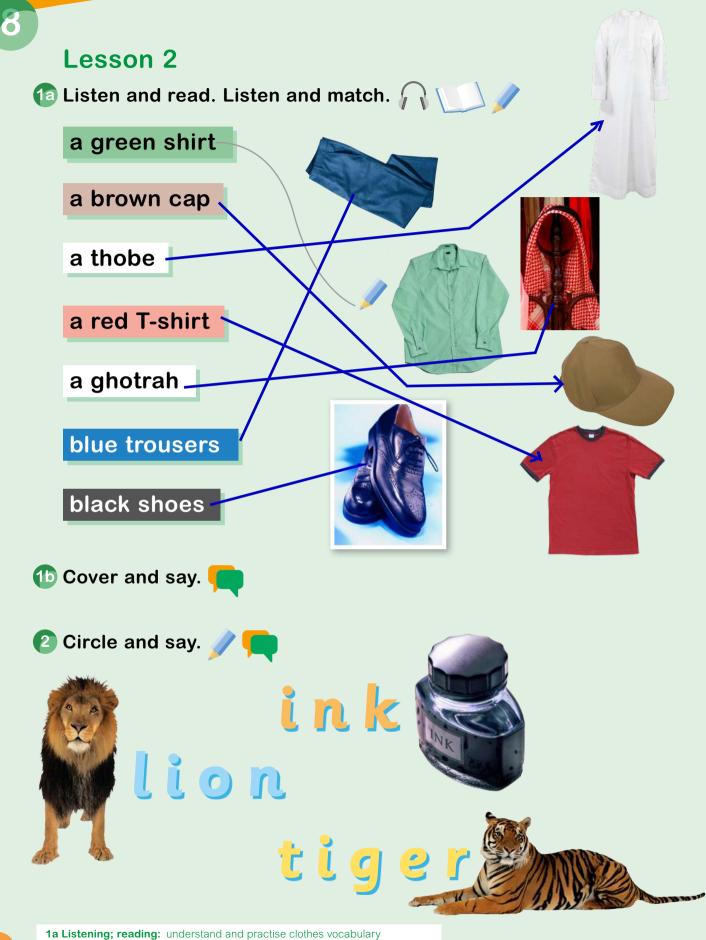
shirt shoes cap thobe

T-shirt ghotrah coat trousers

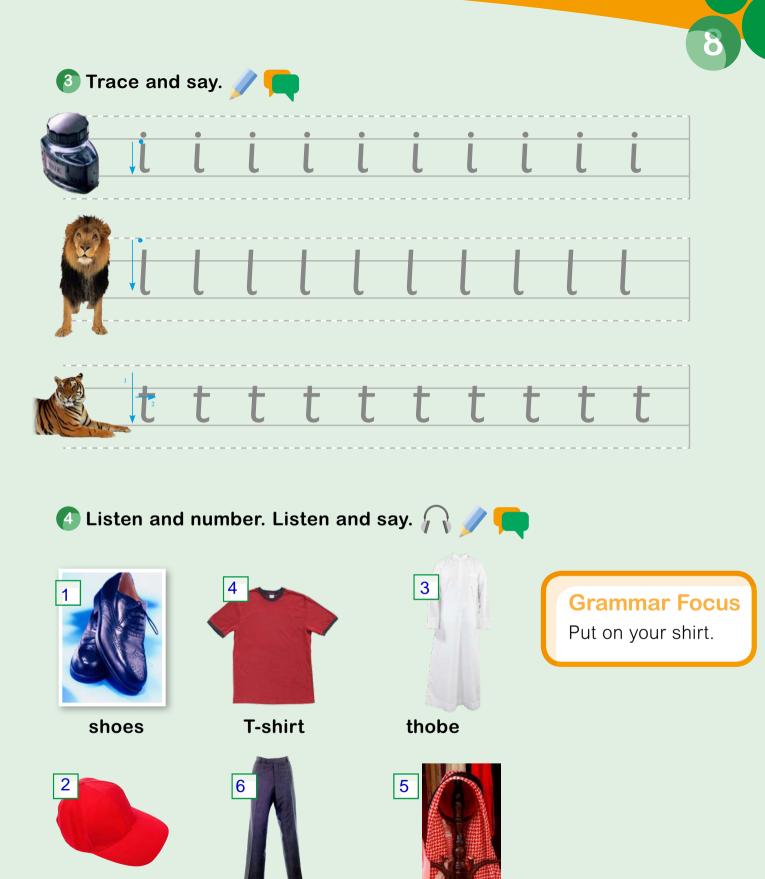


49

8



1a Listening; reading: understand and practise clothes vocabulary
1b Speaking: practise clothes vocabulary
2 Reading; speaking: recognise phonemes /i/, /l/ and /t/and letters i, l, t



ghotrah

3 Writing; speaking: recognise and write letters i, I, t and say /i/, /l/ and /t/


trousers

4 Listening; reading; speaking: practise clothes vocabulary

cap

Revision 4

🚺 Listen and find. Listen and say. 🎧 🛑

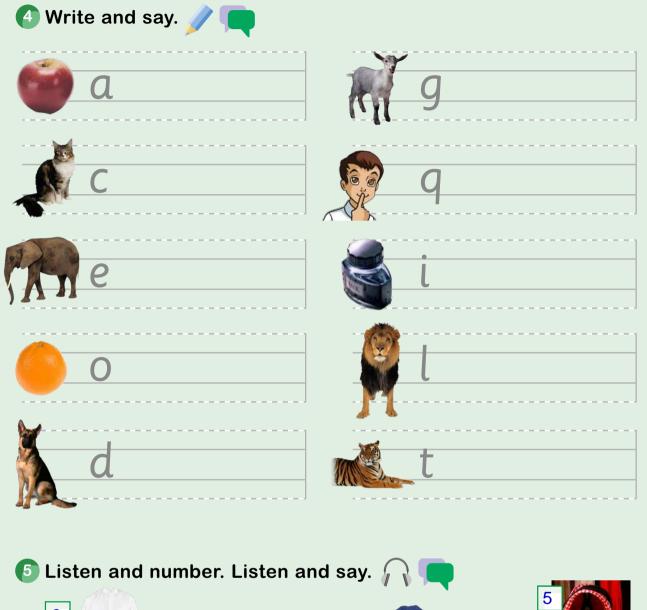


😢 Listen and answer. 🎧 🛑

52

3 Listen and look. Listen and answer.







4 Writing; speaking: recognise and write letters a, c, e, o, d, g, q, i, l, t and say /æ/, /k/, /e/, /o/, /d/, /kw/, /i/, /l/ and /t/
5 Listening; speaking: revise clothes vocabulary

1 Ask and answer. 📒 toys animals What's your favourite toy? D purple. 1 A boat? Yes. clothes d i t q I g

SAUDI STARS 4



😢 Listen and chant. Act it out. 🎧



 $\scriptstyle{\scriptstyle{(3)}}$ Listen and read. \bigcap

